Telephone: Fax:

VAT Registration No.:

A16	ABS control module			
S341	AC refrigerant triple pressure switch			
B138	Accelerator pedal position (APP) sensor			
B121	Barometric pressure (BARO) sensor			
31	Battery -			
30	Battery +			
S13	Brake pedal position (BPP) switch			
B132	Camshaft position (CMP) sensor			
S258	Clutch pedal position (CPP) switch			
CAN-H	Controller area network (data bus) high			
CAN-L	Controller area network (data bus) low			
B54	Crankshaft position (CKP) sensor			
X1	Data link connector (DLC)			
A207	Electronic stability programme (ESP) control module			
A35	Engine control module (ECM)			
M6	Engine coolant blower motor			
K12	Engine coolant blower motor relay			
R46	Engine coolant blower motor resistor			
K242	Engine coolant heater relay			
B24	Engine coolant temperature (ECT) sensor			
H63	Engine malfunction indicator lamp (MIL)			
B127	Exhaust gas pressure sensor			
Y28	Exhaust gas recirculation (EGR) solenoid			
B131	Exhaust gas temperature sensor			
A242	Fuel additive control module			
Y199	Fuel additive injector			
M153	Fuel additive pump			
S424	Fuel filler cap position switch			
R64	Fuel filter heater			
S266	Fuel filter warning lamp switch			
Y63	Fuel pressure regulator control solenoid			
M12	Fuel pump			
B26	Fuel system pressure sensor			
B31	Fuel temperature sensor			
B82	Fuel/water separator sensor			
F	Fuse			

Manufacturer: Peugeot
Engine code: DW12ATED (4HX)
Tuned for:

Model: 406 2,2D HDi Output: 98 (133) 4000

Year: 2001-04

© Autodata Limited 2007 04/02/2012

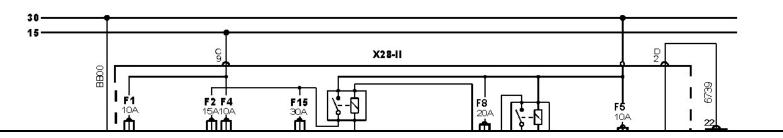
V6.410-

/Autodata

X28-II	Fuse box/relay plate, engine bay 1			
X28-III	Fuse box/relay plate, engine bay 2			
X28-V	Fuse box/relay plate, engine bay 3			
X28-I	Fuse box/relay plate, fascia 1			
X28-IV	Fuse box/relay plate, fascia 2			
K93	Glow plug timer relay			
H25	Glow plug warning lamp			
R5	Glow plugs			
15	Ignition switch - ignition ON			
Y3	Injector			
A5	Instrument panel			
A75	Instrumentation control module			
B25	Intake air temperature (IAT) sensor			
Y84	Intake air valve control valve			
Y102	Intake manifold air control solenoid			
B83	Manifold absolute pressure (MAP) sensor			
B30	Mass air flow (MAF) sensor			
A11	Multifunction control module			
Y160	Piston cut-off solenoid			
H111	Stop engine warning lamp			
P7	Tachometer			
15	Tailgate, RH			
A57	Transmission control module (TCM)			
Y68	Turbocharger (TC) wastegate regulating valve			
VAN	Vehicle area network (data bus)			
P9	Vehicle speedometer			

bl = blue	br = brown	el = cream	ge = yellow
gn = green	gr = grey	nf = neutral	og = orange
rs = pink	rt = red	sw = black	vi = violet
ws = white	hbl = light blue	hgn = light green	rbr = maroon
x = braided cable y = high tensio		z = non-cable connection	

NOTE: In certain diagrams (Citroen, Peugeot & Renault), colour codes are replaced by numbers which are used to identify a particular cable and not the colour. In this instance, the cables will be numbered at each end close to the harness connector.

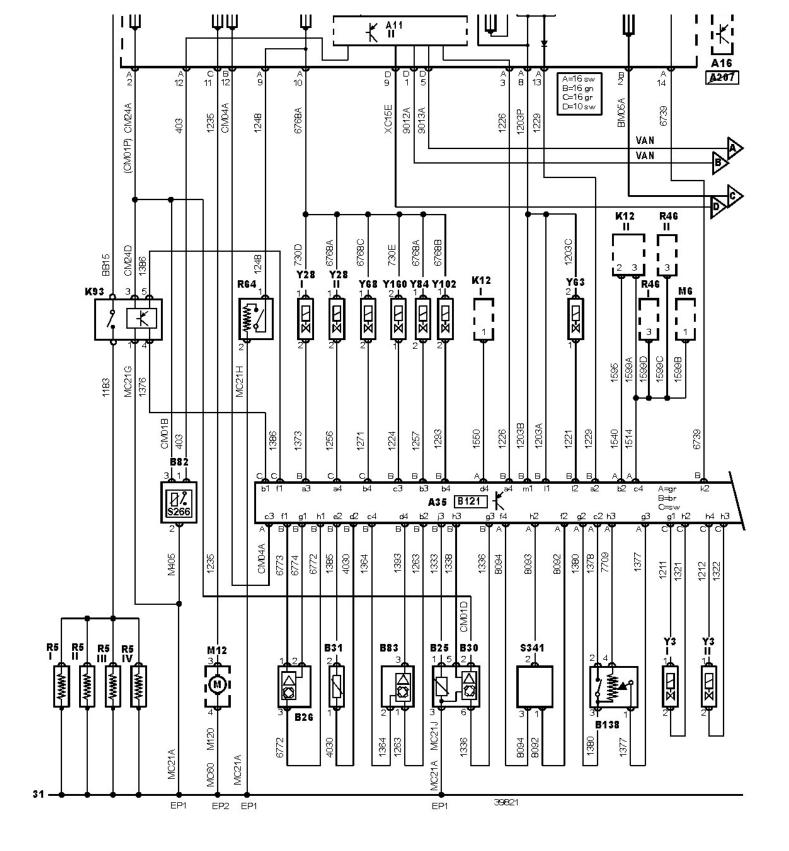


Manufacturer: Peugeot
Engine code: DW12ATED (4HX)
Tuned for:

Model: 406 2,2D HDi Output: 98 (133) 4000 Year: 2001-04 © Autodata Limited 2007 04/02/2012

V6.410-

/Autodata

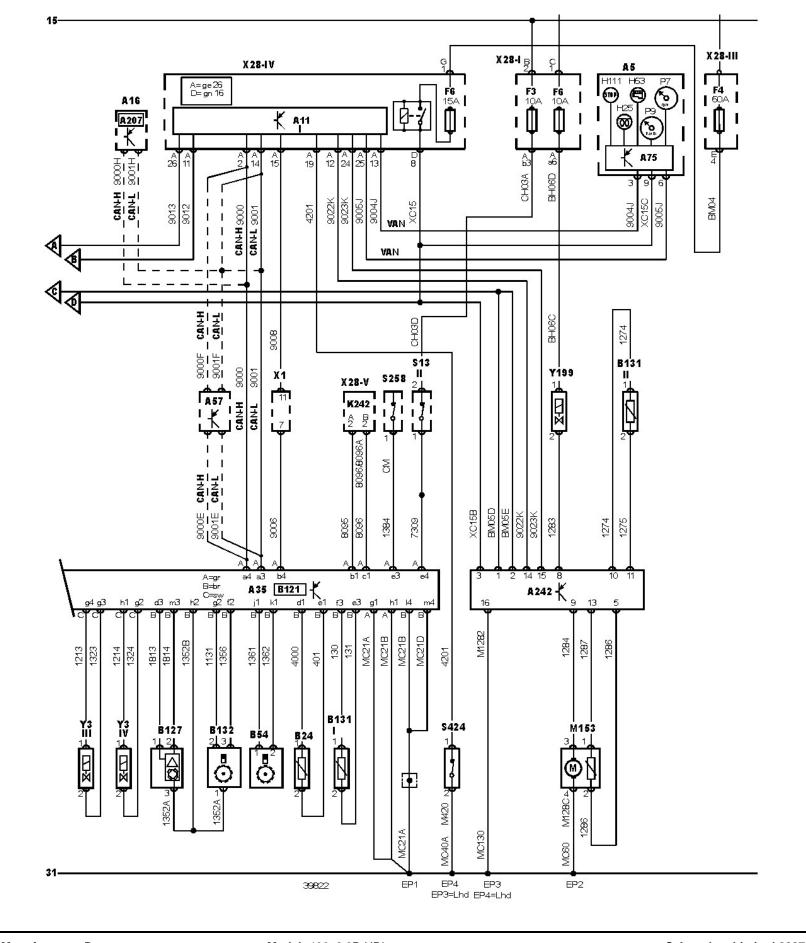


30-© Autodata Limited 2007 Manufacturer: Peugeot Model: 406 2,2D HDi Engine code: DW12ATED (4HX) Output: 98 (133) 4000

Tuned for: Year: 2001-04

04/02/2012 /Autodata

V6.410-



Manufacturer: Peugeot
Engine code: DW12ATED (4HX)
Tuned for:

Model: 406 2,2D HDi **Output:** 98 (133) 4000 **Year:** 2001-04

© Autodata Limited 2007 04/02/2012

V6.410- /Autodata

Manufacturer: Peugeot
Engine code: DW12ATED (4HX)
Tuned for:

Model: 406 2,2D HDi **Output:** 98 (133) 4000 **Year:** 2001-04

© Autodata Limited 2007 04/02/2012

V6.410- /Autodata